
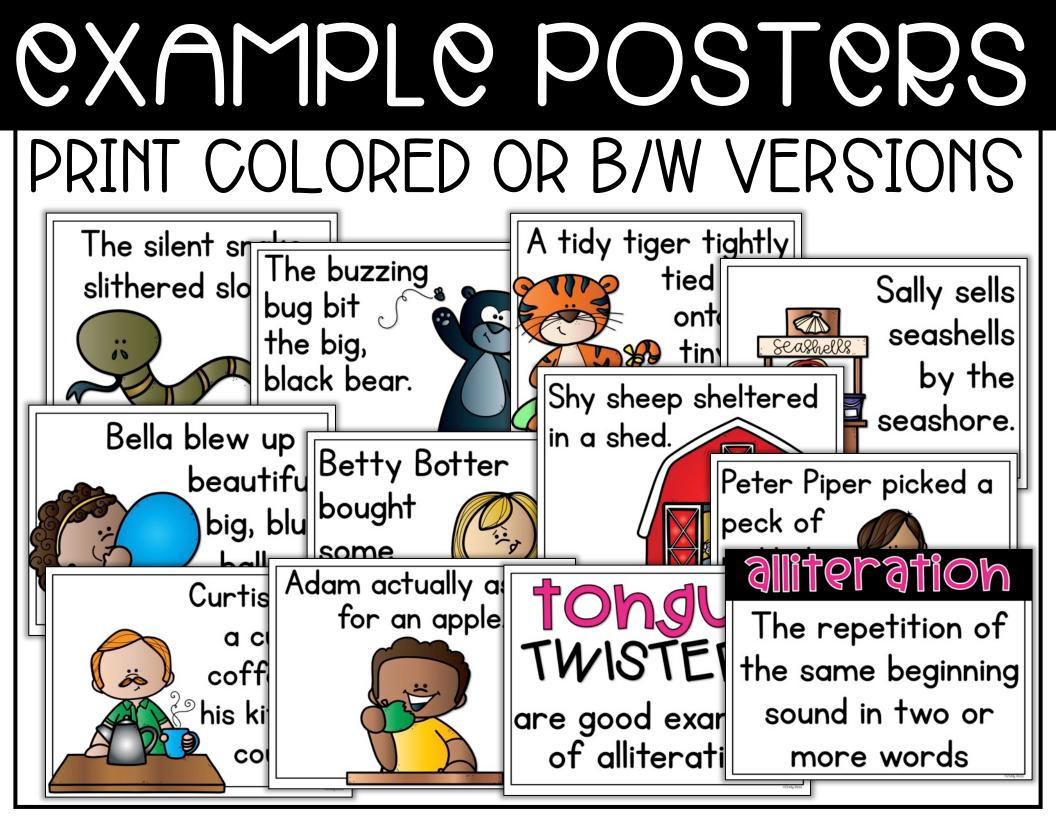

ALLITORATION









WORKSHEETS & PRINTABLES

FOR PRACTICE & REINFORCEMENT

ALLITERATION ILLUSTRATION Name Date Directions: Write a sentence full of alliteration. Then, illustrate your sentence.	your teacher assigns to you.	<pre>spring sound on line 2. printing sound on line 2. prectual until you have written 10 neterctardialization and inctruction.</pre>
	ALLITE Definition Five	Example A Tongue Sentence Twister
	Cut out the entire foldable. Cut up each dotted line. Glue t	top section to notebook or paper