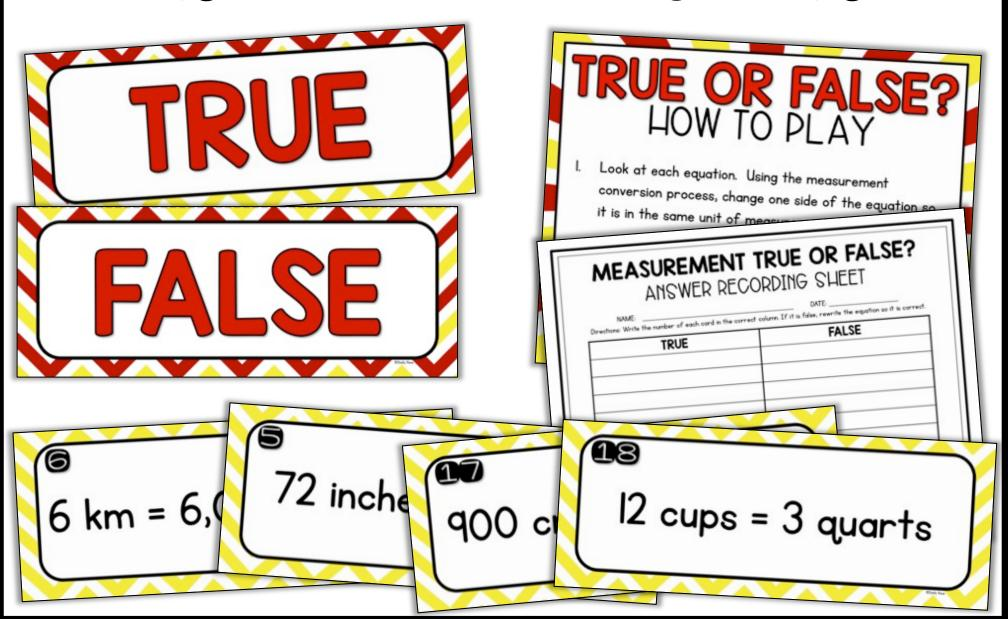
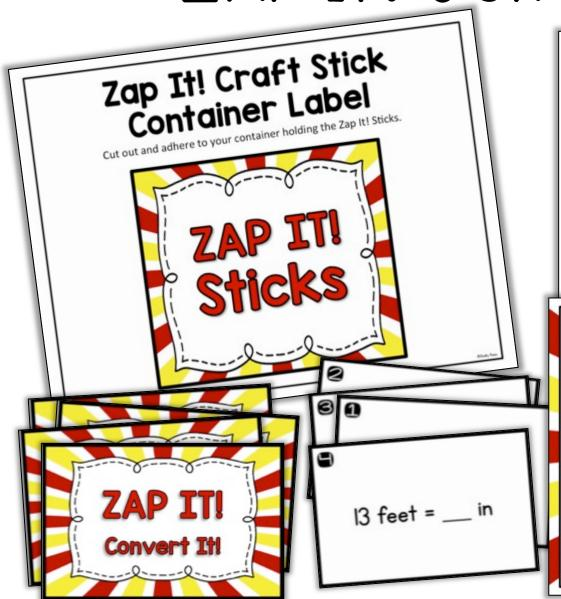
MEASUREMENT MATH CENTERS



MEASUREMENT MATH CENTERS Measurement True or False?



MEASUREMENT MATH CENTERS ZAP IT! CONVERT IT!



ZAP IT! POINT CARDS

Cut apart Zap-ItI point values. Either place in a paper bag for drawing randomly, or tape to craft sticks and place upside down in a container.

ZAP IT! CONVERT IT!

ANSWER KEY

- L 3,1680 feet
- 13. 8,800 yards
- 2 10 pints

I4. 8I feet

Z IO pinis

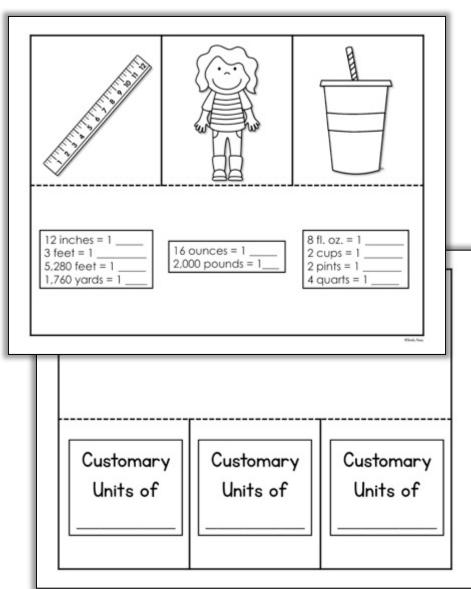
-
- 8 gallons
- 7,000 milliliters
- 4. I56 inches
- 50 decimeters

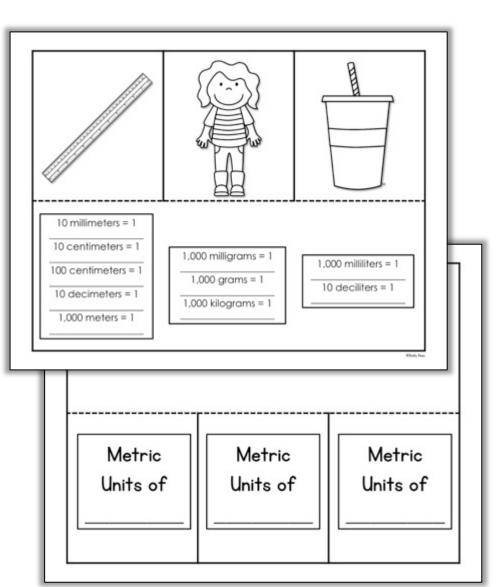
ZAP IT! CONVERT IT!

HOW TO PLAY

- I. Shuffle game cards and place in a pile.
- 2. Determine which player goes first, then all other players go in order clockwise.
- On your turn, draw a game card. Solve it (all players could solve it for extra
 practice) and give your answer. Other players check the answer, using the
 answer key.
- If you are right, you get to draw a stick from the Zap It! can. If you are incorrect, you do not get to take a stick.
- If the stick has a number on it, you earn that many points. (Keep the stick until the end of the game.) If the stick says "Zap It!", you lose ALL your point sticks and have to put them back in the can.
- Play ends when you have gone through all the game cards in the pile. The player with the most points is the Zap Itl winner!

MEASUREMENT MATH CENTERS Interactive Notebook Foldables





MEASUREMENT MATH CENTERS ROLL and ANSWER

